

# **ORDERING INFORMATION**

LUMINAIRE	FINISH	LENS	LENGTH	COLOR QUALITY <sup>1</sup>	COLOR TEMP <sup>2</sup>	CRI	INSTALL ACCS.	IP GRADE	CONTROL OPTOINS
U5085L	W White B Black S Silver	AS- Asymmetric PMMA Lens	4- 1182mm	3 3-Step MacAdam Ellipse	30- 3000K 40- 4000K 50- 5000K 65- 6500K	80 80+ CRI 90 90+ CRI	TLR- Trimless Recessed	22 IP22	D1- DALI D2- 0-10V D3- 0n/off

1. Blueview's standard is 3-Step MacAdam

 The listed Color Temperature is only available in CRI80+ in Nichia Chips. For more options, pls. check with your executive sales.
Nichia's CRI 90+ option's is not the general inventory, the leading time is around 4weeks for it. Please check with your executive sales in details.

#### SPECIFICATIONS

Voltage	220V-240VAC / 100V-240 VAC			
Width / Height	W50mm x H85mm			
Length	1182mm			
Power (W/m /ft)	31.1 W/pc			
Efficacy Up to	90lm/w			
Control	Dali , 0-10V, on/off			

#### SPECIFICATIONS

RA 80	2700K	3000K	3500K	4000K	5000K	6500K
	2399lm / 1.2m	2526lm / 1.2m	2659lm / 1.2m	2799lm / 1.2m	2799lm / 1.2m	2799lm / 1.2m
RA 90	2700K	3000K	3500K	4000K	5000K	6500K
	2127lm / 1.2m	2020lm / 1.2m	1919lm / 1.2m	2239lm / 1.2m	2239lm / 1.2m	2239lm / 1.2m
RA 95	2700K	3000K	3500K	4000K	5000K	6500K
	1914lm / 1.2m	1818lm / 1.2m	1727lm / 1.2m	2015lm / 1.2m	2015lm / 1.2m	2015lm / 1.2m
SAMSUNG RA80	2700K	3000K	4000K	5000K	6500K	
	2393lm / 1.2m	2273lm / 1.2m	2159lm / 1.2m	2519lm / 1.2m	2519lm / 1.2m	

#### Note:

- The given data are typical values in 4000K CRI80+. Due to tolerances of the production process and the electrical components, values for light output and electrical power can vary up to 10%. - 15% less on luminous flux at Traic driver, DALI and 0/1-10V driver, and -10% Non-Dim driver.

- Above data based on Non-Dimmable for all luminaires.

- More customized LED and CCT available.

### **BEAM ANGLE**



01 www.blueviewled.com



# LED CHIPS AND DRIVER OPTIONS

# *M***NICHIA EPISTAR SAMSUNG** TRIDONIC OSRAM LIFUd





LUZ Series is linear LED lighting fixture that features a Down lighting. It's mostly simulating the natural lighting enviroment. Fixture features 80+ or 95+ Ra LEDs. White color from 2700K to 6500K. Dimmable driver available in Dali, 0/1-10V,DMX, PWM type. Fixture lengths are available in 2ft,4ft,5ft and 8ft, and custom lengths are available in 19.6ft.

- PC diffuser Mostly simulating thenatural lighting
- Sus-Pendant, Ceiling/Wall Mounted, Trimless Recessed installation
- Designed and engineered with the architectural specifier in mind
- Refined construction and classic linear illumination

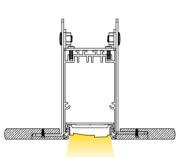
#### **RANGE OF APPLICATIONS**

General or local lighting in Office, Educational Instituions, Conference Rooms and many other workspaces.

#### ELECTRIC GEAR

Constant current 0-10V / DALI / Non-dim dirvers, Setable white, Dual white / Dime2Warm, DMX, PWM lighting solution available.

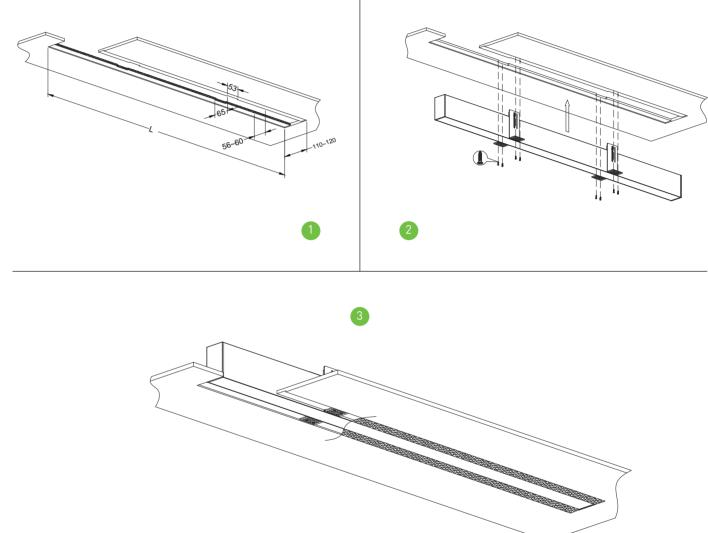
#### DIMENSION

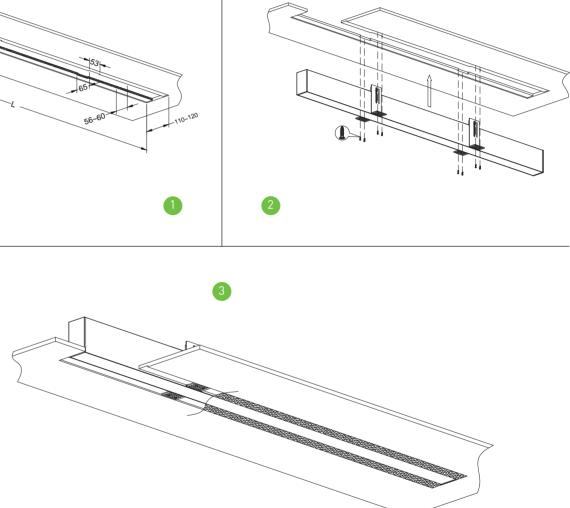


Trimless Recessed

#### INSTALLATION

# Caution: Turn off power to electrical box before installing!







Insert the luminaire into the hole, and lock it by the Philips screws on 2 sides into the ceiling through the brackets.

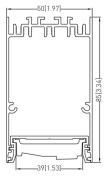
4 Mud the bracket with ceiling together, and peel the protection film on the lens after the installation. Clean the luminaire if there is some dust/mud left on the lens.

## ACCESSORIES



Trimless Recessed Kit

#### DIMENSION



Unit:mm[in]





## INSTRUCTIONS FOR INSTALLATION AND USE

**WARNING :** The security of this equipment is guaranteed only with compliance of these instructions, so you must keep them. Installation and all non-routine maintenance must be carried out only by qualified personal.

Disconnect power before taking any action on the fitting.

Blueview is not responsible for any damage to persons and/or property resulting from improper installation, misuse, or unauthorized modifications made to their products.

Obtain the correct power supply unit (accessory not included), install it in a remote location and prepare the cables for their connection

Connect to the power supply (PAYING ATTENTION TO OBSERVE POLARITY, parallel connection) Explanation of the symbols on the label.

Due to a program of continuous improvement information is subject to change without notice.  $\circledast$  Blueview 2020 – All rights reserved. Made in China.

BLUEVIEW ELEC-OPTIC TECH CO.,LTD Tel: +86-28-8148 0011 Fax: +86-28-8148 1258 Mail: sales@blueviewled.com Web.: www.blueviewled.com Add: No.1000, Konggang 2nd Konggang Road, Southwest Aviation Industrial Zone, Chengdu, China. 610207

