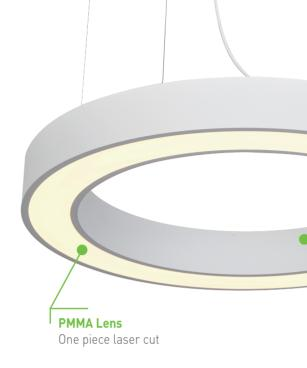
PENDANT / CEILING INSTALLATION **0100P RING LIGHT**



2700K			3500K		4000K		Setable White Available 1800K+6500K
	Input Vol.	Power/pc	Lumen/pc [Light W driver]		Dimming	Lens	Dimension (D x W x H)
010045	90-265 VAC	30W	1500 lm	0-10V/	DALI/Non-Dim	PMMA 1pc	c 450 x 110 x 100mm
010060	90-265 VAC	40W	2300 lm	0-10V/	DALI / Non-Dim	PMMA 1pc	c 600 x 110 x 100mm
010075	90-265 VAC	60W	3150 lm	0-10V/	DALI / Non-Dim	PMMA 1pc	c 750 x 110 x 100mm
010010	90-265 VAC	72W	4150 lm	0-10V/	DALI / Non-Dim	PMMA 1pc	c 900 x 110 x 100mm
010012	90-265 VAC	92W	5050 lm	0-10V/	DALI / Non-Dim	PMMA 1pc	c 1000 x 110 x 100mm
010015	90-265 VAC	120W	7200 lm	0-10V/	DALI / Non-Dim	PMMA 2pc	s 1500 x 110 x 100mm
010018	90-265 VAC	140W	8100 lm	0-10V/	DALI / Non-Dim	PMMA 2pc	s 1800 x 110 x 100mm

Note: The given data are typical values Due to tolerances of the production process and the electrical components, values for light output and electrical power can vary up to 10%.

-15% luminous flux at DALI and 0/1-10V driver, and -10% Non-Dim driver.



0100P RING LIGHT

6063 Alumimum

Silver / Black clear matt anodize White/Black matt powder coating Customized RAL color available





Light system fitting for Sus-pendant or Ceiling Surface mounting.Extruded aluminum anodized silver with PMMA arylic diffuser.Equiped Osram SMD LEDs in Warm White or Neutral White, with MeanWell Drivers for Non-Dim option. Uninterrupted lines of light for maximum uniformity and aesthetics

- Aluminum extrused and bend fixture for good heat dissipation
- Wide light distribution for shadowless
- Designed and engineered with the architectural specifier in mind
- ▶ Refined construction and classic linear illumination
- Field-adjustable stainless steel cable pendant or surface mount

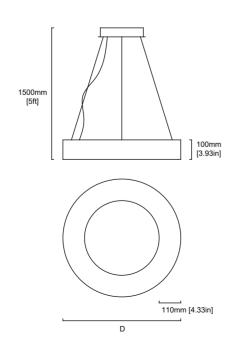
RANGE OF APPLICATIONS

General or local lighting in Office,Conference Rooms, Retail Restaurants, Residential, Corridors or Public Building, etc.

ELECTRIC GEAR

Constant current Triac / DALI / Non-dim dirvers, mounted on the to top of the support for the LEDs modules.

DIMENSION



INSTRUCTIONS FOR INSTALLATION AND USE

WARNING: The security of this equipment is guaranteed only with compliance of these instructions, so you must keep them. Installation and all non-routine maintenance must be carried out only by qualified personal.

Disconnect power before taking any action on the fitting.

Blueview is not responsible for any damage to persons and/or property resulting from improper installation, misuse, or unauthorized modifications made to their products.

Obtain the correct power supply unit (accessory not included), install it in a remote location and prepare the cables for their connection

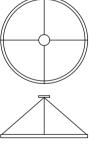
Connect to the power supply (PAYING ATTENTION TO OBSERVE POLARITY, parallel connection)

Explanation of the symbols on the label.

Due to a program of continuous improvement information is subject to change without notice. © Blueview 2019 – All rights reserved. Made in China.

BLUEVIEW ELEC-OPTIC TECH CO.,LTD Tel: +86-28-8148 0011 Fax: +86-28-8148 1258 Mail: sales@blueviewled.com Web.: www.blueviewled.com Add: No.1000, Konggang 2nd Konggang Road, Southwest Aviation Industrial Zone, Chengdu, China. 610207

CANOPY INSTALLATION



Type A (Central) Only Apply to the fixture

diameter less than

Apply to All fixtures.

1000mm [3.2ft]



Type B (Vertical)

