

2700K 3500K 4000K

Constant Voltage Light Source, variouse options please check our Light Strip catalog.

	Input Vol.	Power/pc	Lumen/pc	Dimming	Dimension (D)
030M3-468	90-265 VAC	92W	5640 lm	DMX / Non-Dim	Ф450mm + Ф600mm + Ф800mm
O30M3-81012	90-265 VAC	142W	9656 lm	DMX / Non-Dim	Ф800mm + Ф1000mm + Ф1200mm
030-4	90-265 VAC	25W	1530 lm	DMX / Non-Dim	Ф450mm
030-6	90-265 VAC	35W	2330 lm	DMX / Non-Dim	Ф600mm
030-8	90-265 VAC	40W	2500 lm	DMX / Non-Dim	Ф800mm
030-10	90-265 VAC	50W	3423 lm	DMX / Non-Dim	Ф1000mm
030-12	90-265 VAC	60W	4022 lm	DMX / Non-Dim	Ф1200mm

Setable White Available 1800K+6500K

### \* Customize diameter available.

Note: The given data are typical values Due to tolerances of the production process and the electrical components, values for light output and electrical power can vary up to 10%.



030M3-468 Double sides Ring light is built by Alu. extrusion fixture with Silicone lens. It's creating smooth and comfort lighting. The light sourced are Osram LED in 80+ or 90+ Ra avaiable.

Color temperature options from 2700K to 6500K, Dual white, Dim2Warm at WW+NW aviable.

Variouse dimmable functional.

- ► Double Sided lighting.
- ▶ Aluminum extrused and bend fixture for good heat dissipation.
- ► Flexiable Matt Silicone Lens Spot-less.
- ▶ Designed and engineered with the architectural specifier in mind

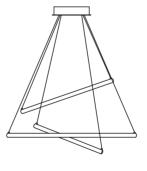
# **RANGE OF APPLICATIONS**

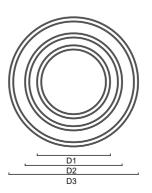
General or local lighting in Resting Zoon, Receiption, Club, Retail Restaurants, Residential, etc.

#### **ELECTRIC GEAR**

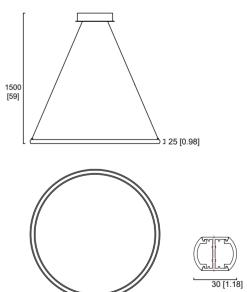
Constant voltage 0-10V / DALI / DMX / Non-dim dirvers, SAMSUNG or OSRAM SMD LED.

# **MULTIPLE SET**





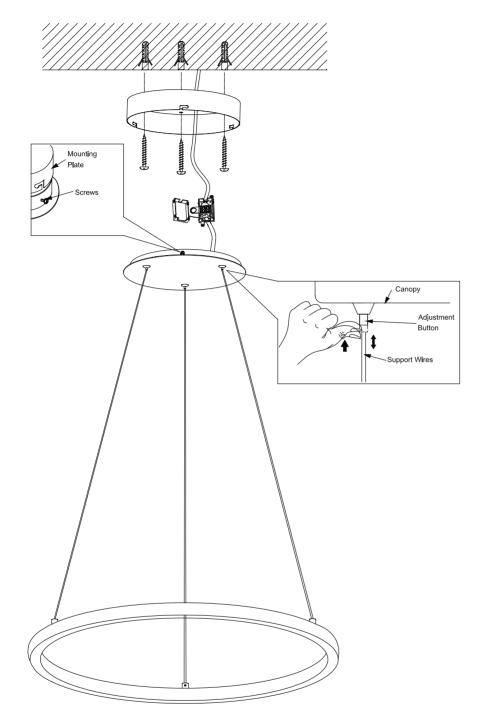
# **DIMENSION**



Unit: mm [inch]

<sup>-15%</sup> luminous flux at Traic driver, DALI and 0/1-10V driver, and -10% Non-Dim driver.

### **FOR: SUSPENSION LIGHT**



- 1 Fix the base plate to the ceiling by Root screws and Philips screws
- 2 Wiring the AC cables to the lamp
- 3 Fix the canopy to the base plate, and tighten it with screws by Philip screw driver.
- 4 Adjust the pendant cable to the satisfied height by drawing shows.

#### **INSTRUCTIONS FOR INSTALLATION AND USE**

WARNING: The security of this equipment is quaranteed only with compliance of these instructions, so you must keep them. Installation and all non-routine maintenance must be carried out only by qualified personal.

Disconnect power before taking any action on the fitting.

Blueview is not responsible for any damage to persons and/or property resulting from improper installation, misuse, or unauthorized modifications made to their products.

Obtain the correct power supply unit (accessory not included), install it in a remote location and prepare the cables for

Connect to the power supply (PAYING ATTENTION TO OBSERVE POLARITY, parallel connection)

Explanation of the symbols on the label.

Due to a program of continuous improvement information is subject to change without notice. © Blueview 2019 – All rights reserved. Made in China.

BLUEVIEW ELEC-OPTIC TECH CO.,LTD

Tel: +86-28-8148 0011 Fax: +86-28-8148 1258

Mail: sales@blueviewled.com Web.: www.blueviewled.com

Add: No.1000, Konggang 2nd Konggang Road, Southwest Aviation

Industrial Zone, Chengdu, China. 610207